Annual Research & Review in Biology



14(5): 1-6, 2017; Article no.ARRB.33934 ISSN: 2347-565X, NLM ID: 101632869

The Mechanism of Action of Rhizobacteria Enterobacter nimipressuralis 32-3 on the Mineral Nutrition and Productivity of Soybean

L. A. Chaikovskaya^{1*} and M. I. Baranskaya¹

¹Department of Microbiology, Federal State Budget Scientific Institution "Research Institute of Agriculture of Crimea", Kievskaya Str., 150, Simferopol, Crimea, 295000, Russia.

Authors' contributions

This work was carried out in collaboration between both authors. Author LAC designed the study, managed the analyses of the study, wrote the protocol, managed the literature searches and wrote the first draft of the manuscript. Author MIB managed the analyses of the study, wrote the protocol, performed the statistical analysis and managed the literature searches. Both authors read and approved the final manuscript.

Article Information

DOI: 10.9734/ARRB/2017/33934 <u>Editor(s)</u>: (1) Eshrat Halim, University of Toronto, Canadian Diabetes Association, Canada and Department of Laboratory Medicine, All India Institute of Medical Sciences, New Delhi, India. (2) George Perry, University of Texas at San Antonio, USA. <u>Reviewers:</u> (1) Oscar M. Mosquera, Universidad Tecnológica de Pereira, Colombia. (2) L. Kimaru Samuel, University of Nairobi, Kenya Complete Peer review History: <u>http://www.sciencedomain.org/review-history/20051</u>

> Received 4th May 2017 Accepted 28th June 2017 Published 14th July 2017

Short Research Article

ABSTRACT

The aim of the research was to study the mechanism of action of soil rhizobacteria *E. nimipressuralis* 32-3 on the elements of mineral nutrition of soybean (content of N and P_2O_5 in shoot, productivity of plants), qualitative and quantitative content of phytohormones in cultural liquid of this strain. Pot experiments were carried out in greenhouse during two seasons (2014 and 2015) to evaluate the influence of the strain *Enterobacter nimipressuralis* 32-3 on the growth, productivity of soybean (cultivar Krepysh) and accumulation P_2O_5 , total N in shoot. The results revealed that pre sowing seed inoculated by *E. nimipressuralis* 32-3 increased the content of N and P_2O_5 in shoot of soybean by 28-46% and 12-14% respectively compared to the control (against control accordingly). It was established that improvement of mineral nutrition of plants with inoculation contributed to increasing their productivity and height. So, biomass of dry shoot soybean increased by 30% and 14% against control, amount of beans on the plants with inoculation exceeded control dates by 64-

70%. It was showed that the height of plants with inoculation increased by 15-17% compared to the control. The determination of quantitative (methods of thin-layer chromatography) compound of phytohormones, which are produced by *E. nimipressuralis 32-3* was carried out in the experiments. It has been established that in the cultural liquid of this strain there are physiologically active substances of phytohormones: auxin, gibberellins and cytokinin line.

Keywords: Enterobacter nimipressuralis 32-3; phytohormones' soybean; productivity.

1. INTRODUCTION

The main aspect of contemporary biological Agriculture is the use of microorganisms with complex useful properties needed by plants. The creation of microbial preparation is ecologically safe and effective for growth of agricultural plants. It is known that inoculation increases the growth processes of plants and their productivity [1-4]. Such Biopreparations as Rhizobophyt, Diazophyt and others were created in the department of microbiology of our Institution [5]. As is well known, the production of phytohormones is one of the most important properties of symbiotic, rhizosphere and epiphytic bacteria, which stimulate and improve plant growth and development. They may belong to different classes: auxins, gibberellins and cytokinins [6]. It was established that 42% - 97% of bacteria strains has the ability to produce phytohormones of auxin nature (in particular, βindolyl-3-acetic acid: IAA). The producers of phytohormones were revealed among such bacteria species as Azospirillum, Azotobacter, Fgrobacterium, Enterobacter, Klebsiella, Pseudomonas. Clostridium, Bacillus [7-9]. Moreover, many free-living microorganisms, which are not associated with the plants during their own life, have the ability to synthesis of phytohormones [10]. So, approximately 80 species of soil bacteria are capable of producing IAA, which can be accumulated in the soil [11,12]. In our previous experiments the selection of active strains soils bacteria E. nimipressuralis 32-3, which transformed of hard soluble phosphates has been conducted and studied their properties [13,14]. During the study of physiological and biochemical properties of this strain, it was found that its cultural liquid has a high physiological activity [15,16].

The aim of our research was to study the mechanism of action of soil rhizobacteria *E. nimipressuralis* 32-3 on the elements of mineral nutrition of soybean (content of N and P_2O_5 in shoot), productivity of plants, qualitative and quantitative content of phytohormones in cultural liquid of this strain.

2. MATERIALS AND METHODS

The experiments were conducted in the green house during two seasons: April - July 2014 and 2015. Soybean plants were grown in polyethylene pots (container volume 1000 ml), substratum - sterilized sand, in five replications. Experiments were carried out on two backgrounds of hard soluble phosphorus compounds: 1) phytin, 2) Ca₃ (PO₄). Phytin or $Ca_3(PO_4)_2$ were added to the sand as the only source of phosphorus (organic and mineral phosphates respectively). The plants were fertilized with Prianishnikov's phosphate-free solution (every 10 days). Seeds were inoculated with bacterial suspension of E. nimipressuralis 32-3 (4.5×10^6 cells/ml) be for pre sowing and, for the control variant, others were moistened in water. These plants were grown for 75 days.

Content of total N and P_2O_5 in shoot of soybean was determined according to the standard methods of colorimetry [17]. Determination of content total N in plants was determined by using of Nessler reactive and P_2O_5 – by addition of molybdenum acid.

Determination of the activity of phytohormones synthesis by E. nimipressuralis 32-3 was conducted under conditions of laboratory experiment. Cultivation of the strain was carried out on the glucose-asparagine (GA) medium under dynamic conditions (240 r/min) for 48 hours at 28°C. Inoculate of seeds was used a 24-hour broth culture, grown on a GA medium. A native culture liquid of E. nimipressuralis 32-3 was used for the analysis. Prior to extraction, the culture liquid was centrifuged (20 minutes) at 6000 r/min. Extraction of phytohormones was carried out in separating watering cans: three times for 15 minutes with dynamic shaking of the mixture. The combined extracts were dried with Na₂SO₄ (anhydrous), filtered, evaporated and washed with 3 ml of 70% ethanol. To extract IAA, diethyl ether (1:1 by volume) was used at pH 3, acidification was carried out with 2n HCI. Extraction of gibberellins was carried out with ethyl acetate (1:3 by volume) at pH 2.5,

acidification - 1 n HCI; extraction of cytokinins was carried out with n-butanol (1:1 at pH 8), alkalization - 1n NaOH [18]. Determination of the quantitative content of phytohormones in the culture liquid of the E. nimipressuralis 32-3 was carried out by quantitative spectrodensitometric thin-layer chromatography [19]. For the extraction was used 96% ethanol. Preliminary purification and concentration of the ethanol extract was carried out on chromatographic plates of the Silufol UV254. Express purification included the following steps of chromatography: 1) in chloroform, 2) in NH3 12.5%, 3) in a solvent system: ethyl acetate - acetic acid (20:1). The zones, coinciding with Rf of the applied standard solutions, were scraped off and eluted with ethanol. The IAA eluate was rechromatographed on plates with silicon oxide (Merck No. 5715) in a solvent system: chloroform - ethyl acetate - acetic acid (100:100:1). For chromatography of cytokinins and gibberellins plates with aluminium oxide ("Merck" No. 5713) were used. System of solvents for cytokinins: chloroform - acetic acid (19:1), for gibberellins: n-butanol-acetic acidwater (4:1:5). For quantitative determination of phytohormones scanning spectrodensitometr "Camag TLC Scanner" used. The statistical treatment of researches results were conducted by the standard methods [20] and Programme Statistica 7.0.

3. RESULTS AND DISCUSSION

The results of our experiments showed positive influence of inoculation on the content of P2O5 in shoot of soybean. So, on the background of Ca₃(PO₄)₂ in plants with inoculation contained 5.1mg/g P₂O₅ against 3.6 mg/g in control (supplement 46%) and 5.9 mg/g P_2O_5 against 4.6 ma/a in control (supplement 28%) by using phytin (Table 1). Similar trend was observed for accumulation of total N: its content increased in shoot of soybean to 1.75% and 1.90% against 1.56% and 1.67% in the control by using phytin or Ca₃(PO₄)₂ respectively.

Improvement of mineral nutrition of plants with inoculation contributed to increasing of soybean productivity (Table 2). So, on the background of phytin the biomass of dry shoot in plants with inoculation increased to 2.6 g against 2.0 g in control (supplement 30%) and 2.4 g (supplement 14%) against 2.1 g in the control by using $Ca_3(PO_4)_2$ (Fig. 1). Also the amount of beans on the plants with inoculation exceeded control dates: by 64% and 70% compared to the control by using phytin and $Ca_3(PO_4)_2$, respectively (Fig. 2).

| Table 1. The influence of inoculation on the |
|---|
| content of N and P_2O_5 in the shoot of soybean |
| (middle for 2014 and 2015) |

| Variant | N (%) | P_2O_5 (mg/g) |
|--|-------|-----------------|
| Phytin | | |
| Control (without inoculation) | 1.56 | 4.6 |
| <i>E. nimipressuralis</i> 32-3 | 1.75 | 5.9 |
| LSD ₀₅ Ca ₃ (PO ₄) ₂ | 0.09 | 0.25 |
| Control (without inoculation) | 1.67 | 3.6 |
| <i>E. nimipressuralis</i> 32-3 | 1.90 | 5.1 |
| LSD ₀₅ | 0.11 | 0.36 |

Note: LSD₀₅ – least significance difference

Our results showed the increase of inoculated plants height compared to the control. So, on the background of $Ca_3(PO_4)_2$ the height of plants with inoculation amounted 53.7 cm against 45.9 cm in control (supplement 17%). Similar results were marked by using phytin: the height of plants with inoculation amounted 50.6 cm against 43.8 cm in control (supplement 16%) (Fig. 3).

So, the research made it possible to reveal that pre sowing seed inoculation with F nimipressuralis 32-3 promoted to increase of accumulation N and P₂O₅ in shoot, the height of plants and their productivity while growing soybean on the background of hard soluble compounds of phosphorus: $(Ca_3(PO_4)_2 \text{ or }$ phytin). These data indicated that Ε. nimipressuralis 32-3 promoted the assimilation of hard soluble compounds of phosphorus by soybean. So, our research showed one aspect of the mechanism of action of soil bacteria E. nimipressuralis 32-3 on plants. The possibility of using phosphate-mobilizing bacteria to eliminate phosphorus deficiency in soils of agricultural lands and improve plant growth is also discussed by other researchers [21,22].

The results of our chromatographic study confirmed previous: in the cultural liquid of E. nimipressuralis 32-3 revealed the available of IAA and compounds of gibberellic nature. Moreover, it was established that E. nimipressuralis 32-3 produces phytohormones of cytokinin nature: in free active shape (zeatin) and in bound form (zeatin-riboside). Quantitative determination of phytohormones in the cultural liquid showed, that strain *E. nimipressuralis* 32-3

produces auxins, which are presented by IAA: β indolyl-3-acetic acid (Table 3). Thus, its amount in the cultural liquid was composed 449 μ kg/l.

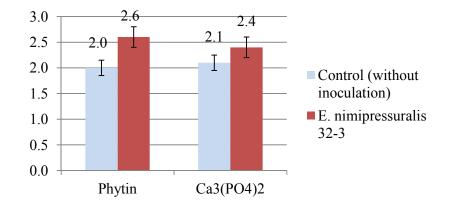


Fig. 1. The influence of inoculation on the dry biomass of 1 soybean plant, g (middle for 2014-2015)

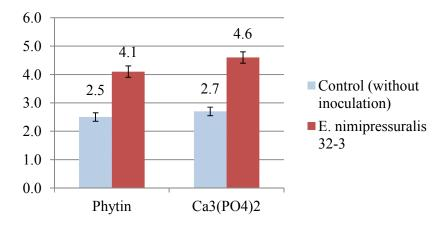


Fig. 2. The influence of inoculation on the amount of bean from 1 soybean plant (middle for 2014-2015)

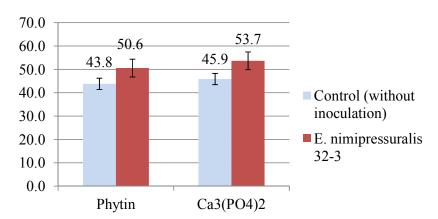


Fig. 3. The influence of inoculation on the height of 1 soybean plant, sm (middle for 2014-2015)

| Variant | Dry biomass of 1 plant, g | Amount of bean/ 1 plant | Height of 1 plant, sm |
|-------------------------------|------------------------------|----------------------------|--------------------------|
| Phytin | | | |
| Control (without inoculation) | 2.0 | 2.5 | 43.8 |
| E. nimipressuralis 32-3 | 2.6 | 4.1 | 50.6 |
| LSD ₀₅ | 0.15 | 0.30 | 2.40 |
| $Ca_3(PO_4)_2$ | | | |
| Control (without inoculation) | 2.1 | 2.7 | 45.9 |
| E. nimipressuralis 32-3 | 2.4 | 4.6 | 53.7 |
| LSD ₀₅ | 0.20 | 1.00 | 3.80 |

Table 2. The influence of inoculation on the productivity and height of soybean plants (middlefor 2014 and 2015)

Note: LSD₀₅ – least significance difference

Table 3. Contents of phytohormones in the cultural liquid of *E. nimipressuralis* 32-3

| Phytohormones | | Quantity, µkg/l |
|---------------|-----------------------------|-----------------|
| Auxin | β-indolyl-3- acetic acid | 449.0±12.33 |
| Cytokinin | Zeatin | 254.0±9.35 |
| | Zeatin- riboside | 366.0±9.67 |
| Gibberellins | Gibberellic acid | 18781.0±123.50 |

Also, the studies were carried out allowed to revealed and identify in cultural liquid of E. nimipressuralis 32-3 physiological active substances, which belong to the cytokinines. It was showed, that they are presented in forms of free (zeatin) and related (zeatin-riboside) compounds. The quantity of zeatin in the cultural liquid was 254 µkg/l and zeatin-riboside - 366 µkg/l. Total content of cytokinines amounted 620 µkg/l of cultural liquid. According to our results in the cultural liquid of this strain were detected not identifying compounds of giberrelic substance in high amount. The total content of compounds giberrelic substance amounted 18781 µkg/l of cultural liquid.

Thus, quantitative determination of phytohormones in the cultural liquid showed, that strain *E. nimipressuralis* 32-3 produces auxin (IAA), cytokinines (zeatin and zeatin-riboside), compounds of gibberellin substance. It is founded, that by cultivation of *E. nimipressuralis* 32-3 during 48 hours, in cultural liquid contained up to 449 μ kg/l IAA, 254 μ kg/l zeatin and 18781 μ kg/l of gibberellin substance.

4. CONCLUSIONS

Conducted surveys and investigations made it possible to establish the mechanism of the action

of rhizobacterium *E. nimipressuralis* 32-3 on plants. It has been established that pre sowing seed inoculation contributes to an increase of N and P_2O_5 content in soybean shoots due to assimilation of hard soluble phosphates. The ability of *E. nimipressuralis* 32-3 to produce phytohormones (auxins, gibberellins and cytokinins) has been revealed. The quantitative determination of phytohormones was carried out by the method of thin-layer chromatography in the cultural liquid of this strain.

ACKNOWLEDGEMENTS

The authors thank Professor Igor Drogovoz, Chief researcher of the Zabolotny Institute of Microbiology and Virology of the National Academy of Sciences of Ukraine, for help in the organization of the quantitative determination of phytohormones.

COMPETING INTERESTS

Authors have declared that no competing interests exist.

REFERENCES

- Zavalin AA, Almetov NS. The use of biopreparations and biological nitrogen in agriculture of nonblack soil zone. Moscow, Russia. 2009;152. (In Rus.)
- Kurdish IK. Introduction of microorganisms in agroecosystems. Kyiv, Ukraine. 2010;255. (In Ukr.)
- Turina EL, Didovich SV, Kulinich RA. The use of multifunctional biopreparates at cultivation of leguminous crops in the Crimea. Agriculture. 2015;2:31–33. (In Rus.)
- 4. Mostafiz SB, Rahman M. Biotechnology: Role of microbes in sustainable agriculture

and environmental health. The Internet Journal of Microbiology. 2012;10(1). Available:http://ispub.com/ISMB

- 5. Biotechnology of vegetable plants rhizosphere. Edit by V. P. Patyka. Kyiv, Ukraine. 2015;266. (In Ukr.)
- Tsavkelova EA. Microorganisms producers of plant growth stimulators and their practical application (review). Applied Biochemistry and Microbiology. 2006; 42(2):133-143. (In Rus.)
- 7. Morhun VV, Koz SY, Kirichenko EV. Growth promoting bacteria and theirs practical application. Physiology and Biochemistry of Cultivated Plants. 2009;41(3):187-207. (In Rus.)
- Koul V, Adholeya A, Kochar M. Sphere of influence indole acid and nitric oxide in bacteria. J. Basic Microbiol. 2015;55(5): 543-553.
- Duca D, Lory J, Patten CL, Rose D, Glick BR. Indole-3acetic acid in plant-microbe interaction. Antonie Van Leeuwenhoek. 2014;106(1):85-125.
- Muronets EM. Mutants of Agrobacterium radiobacter 5D1 impaired in indole-3-acetic acid biosynthesis, nitrogen metabolism and association with non-legume plants. Biology of Plant-Microbe Interactions. Ed. by Tikhonovich I, Lutenberg B, Provorov N. St. Paul, Minnesota – St. -Petersburg. 2004;4:402-404.
- Feoktistova NV, Mardanova AM, Hadieva GF, Sharipova MR. Rhizosphere bacteria. Proc. of Kazan University, Natural Sciences Series. 2016;158(2):207-224. (In Rus.)
- Plant Hormones-Biosynthesis. Signal transduction, action. 3rd Ed., Edited by J. Davies Peter. – Berlin; Heidelberg; N.Y.: Springer-Verlag. 2004;750.
- 13. Chaikovska L. The research on phosphate mobilizing bacteria from soils of Southern Ukraine. J. of Life Sciences. 2011;5:509-512.

- Chaykovskaya LA, Patyka VF, Melnichuk TN. Phosphate mobilizing microorganisms and their influence on the productivity of plants, in: W. J. Horst (Ed.), Plant Nutrition-Food Security and Sustainable of Agroecosystems, Kluver Academic Publishers, Dordrecht. 2001;92:668-669.
- Chaikovskaya LA. Allelopathic aspects of the impact of *Enterobacter nimipressuralis* 32-3 in plants. Plant Pathogenic Bacteria. Phytoncidology. Allelopathy. Kyiv, Ukaine. 2005;298-303. (In Ukr.)
- Chaykovskaya LA, Baranskaya MI. Bacterium *Enterobacter nimipressuralis* 32-3 – producer of physiologically active substances. Proc. of the inter. conf. Radostim "Biological Preparations in Crop Production", Kyiv, Ukraine. 2008;61-62. (In Rus.)
- Kovalchuk VP, Vasilev VG, Boiko LV, Zosimov VD. Proceeding of methods by researches of soils and plants. Kyiv, Ukraine. 2010;252. (In Rus.)
- 18. Methodical recommendation by determination of phytohormones. Kyiv, Ukraine. 1988;31. (In Rus.)
- Savinskiy SV, Drogovoz IV, Pedchenko VK. Determination of zeatin, indole-3acetic and abscisic acids in one plant sample by high performance liquid chromatography. Physiology and Biochemistry of Cultivated Plants. 1991;23(6):611-619. (In Rus.)
- 20. Lakin GF. Biometry. Moscow, Russia. 1990;352. (In Rus.)
- 21. Sharma SB, Sayyed RZ, Trivedi MH, Gobi TA. Phosphate solubilizing microbes: Sustainable approach for the managing phosphorus deficiency in agricultural soils. Springler-Plus. 2013;2(587):1-14.
- 22. Panhwar QA, Naher UA, Jusop S, Othman R, Latif MDA, Ismail MR. Biochemical and molecular characterization of potential phosphate solubilizing bacteria in acid sulfate soil and their beneficial effects on rice growth. PLoS One. 2014;9(10).

© 2017 Chaikovskaya and Baranskaya; This is an Open Access article distributed under the terms of the Creative Commons Attribution License (http://creativecommons.org/licenses/by/4.0), which permits unrestricted use, distribution, and reproduction in any medium, provided the original work is properly cited.

> Peer-review history: The peer review history for this paper can be accessed here: http://sciencedomain.org/review-history/20051